
## **Staying at Home**



In the last few weeks, our lives have changed a lot. We were in school with our friends and suddenly, we were all asked to stay at home.

At the moment, there is a lot of worry around because of Covid 19. Having some worry can be really good because it keeps us safe, but when we have lots of worry, it can make us feel bad and make it hard for us to manage our feelings. This is normal and you are not alone. If you are feeling worried or scared, you may find it helpful to try some of the activities in this booklet.

## ZONES OF REGULATION!



When we are happy and relaxed, our body works fine. But when our brain thinks we are in danger, it sends messages all over our body to get ready to run away from the danger, fight and be ready to meet the danger or freeze, which means we get stuck to the spot. This is a good thing when we want to hide!

Watch the clip 'Flight, Fright, Freeze', to find out more.


https://www.youtube.com/watch?v=FfSbWc3O\_5M

Colour or tick all the feelings you have had over the last week. Which zones have you been in?



Remember: Your feelings are perfectly normal, but understanding how we are feeling can make things seem less scary.

Have a look at the Blob Tree. Which one do you think you are and why?



#### **UNCERTAINTY**

For many people, the uncertainty about coronavirus is the hardest thing to handle. We don't know what is going to happen next, or how bad things might get. This makes it easy to think of the worst things that might happen which can leave us feeling really frightened. While these possibilities can be scary to think about, they might not happen and there are things we can do to help relieve at least some of the worry.

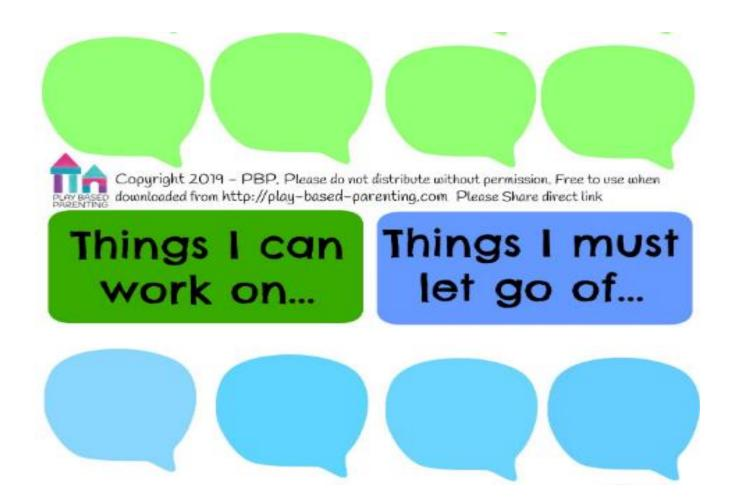


livinglela.com

There are so many things we can't control, which can be tough to accept. You or your family getting ill can be scary to think about, but the best thing to do is concentrate on the things you CAN control.

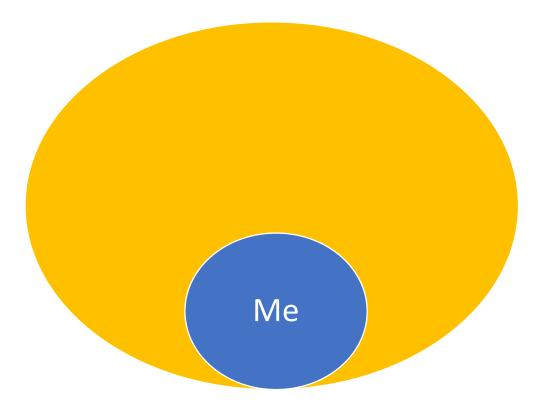


Write down the things you can control and the things you need to let go of.



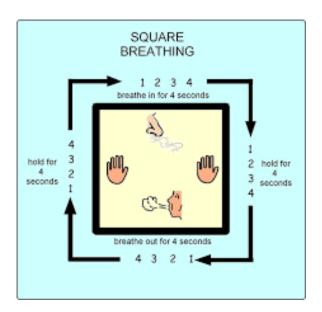
#### **FEELING LONELY**

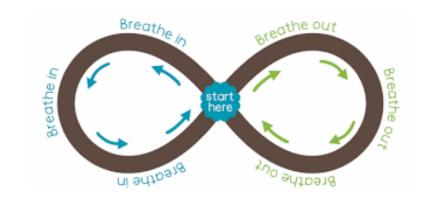
You might feel lonely being inside by yourself. Write down people who care about you and are in your circle.



When we feel uncomfortable, we usually try to find things that make us feel better. You may have tried some of these in class already.









#### **WHALE BREATH**

Take a deep breath in, hold it while you count to 5 with your fingers then tilt head up to blow it out of your blowhole. You can also put your hands up on top of your head to create the blow hole to "blow" out.

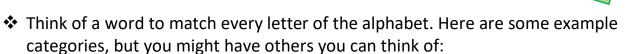


#### **RAINBOW BREATHING**

Arms start at the side of your body; arms go up as you breathe in and go down as you breathe out (arms make a rainbow).

#### **OTHER ACTIVITIES TO TRY**

- ❖ How many things can you see which are square, circles or rectangles etc..?
- ❖ How many things can you see which are blue, green or brown..?



Types of animals
Things you like to eat
Places
Names









#### **WORRY MOLES**

Worries pop into our heads all the time. Everybody worries about things nearly every day.




# Write down any worries you have had this week. Out of 10, how much do you believe them to be true?





### **Be Kind to Yourself**


Write down some ideas about how you can be kind to yourself. Some ideas have been given to start you off. How can you make these happen, or who would you need to help?

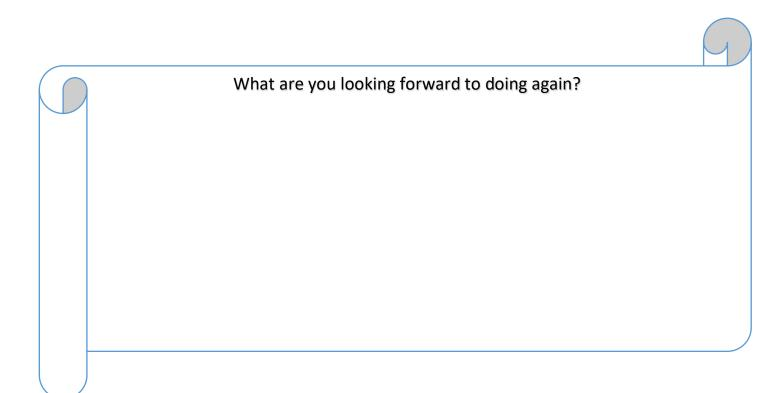


**Gratitude Jar** 

Every day write down something you are grateful for.




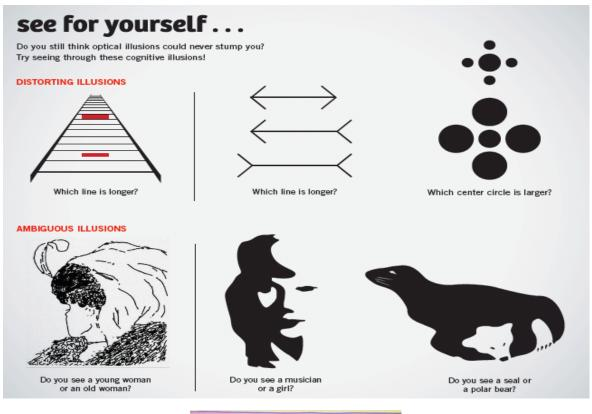





## **OPTICAL ILLUSIONS**

When we concentrate on what we are doing and what is around us, it can help us feel less worried about what might happen. Try some of the activities on the next few pages.









## Have a go at drawing your own optical illusion












Use 3 different colours and always repeat the same order of colours.













Choose a pencil (or coin) and look at it.

Notice the colour.

Does it have any marks?

How long is it?

What shape is it?

How sharp is it?.

Is it smooth?



Now put it in the middle of the table with other peoples' pencils. Mix them up.

Which one belongs to you?

Try this with different objects.



## Free Websites and Apps to support with...

# Mindfulness and Keeping Active



#### Smiling Mind

Short audio sessions to help with mindfulness. https://app.smilingmind.com.au/



### Cosmic Yoga - YouTube

Yoga videos designed for kids aged 3+ www.youtube.com/user/CosmicKidsYoga



## **BBC Supermovers**

Interactive videos to support with KS1 and KS1 Maths, Literacy and PSHE and PE learning. Great for times tables—as well as videos that are 'just for fun'.

We love!

www.bhc.co.uk/teach/supermovers



Go Noodle-YouTube (More videos on their own website)

Hundreds of 'brainercise', dancing, strength and mindfulness videos—as well as videos that are 'just for fun'.

www.youtube.com/user/GoNoodleGames/featured



## Premier League Stars

Videos and activities to support with Maths, Literacy, PSHE and PE.

www.plprimarystars.com



#### Newsround

Keeping children up to date with the world around them creating opportunities to talk about the news with children.

www.bbc.co.uk/newsround

look how much you've already managed to adapt to. look how resilient you've already been. There's no "right" way to respond to this because it's never, ever happened before. Give yourself some credit. 公 There's no one in the whole world who has this figured out yet. So it's absolutely okay if you don't either o mellow doodles 1